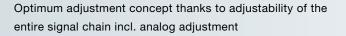


Humidity transmitter for critical climate applications

testo 6651



Ethernet, relay and analog outputs allow optimum integration into individual automation systems

Self-monitoring and early warning guarantee high system availability

Calculation and presentation of the humidity parameters relative humidity absolute humidity and dewpoint.

P2A software for parameterization, adjustment and analysis saves time and costs in commissioning and maintenance

Display with multi-language display

High-quality plastic housing

Not all measurement problems can be solved with "simple" transmitters. The testo 6651 meets special challenges. When combined with the probe series testo 660x, the testo 6651 becomes the first choice in demanding air conditioning technology as well as in many other applications.



Technical data testo 6651

Parameters

Humidity

mannarcy		
Units	Relative humidity %RH , °Ctd, °Ftd, g/m ³	
Meas. range	0 to 100 %RH	
Temperature		
Units	Temperature in °C / °F	
Meas. range	Dependent on probe (testo 660x)	

Inputs and outputs

Analog outputs

Quantity	2 channels		
Output type	0/4 to 20 mA (2-wire/4-wire) 0 to 1/5/10 V (4-wire)		
Measuring rate	1/s		
Galvanic isolation	Galvanic isolation of the output signals (2-wir and 4-wire), isolation of supply from outputs (4-wire)		
Resolution	12 bit		
Accuracy of the analog outputs	0/4 to 20 mA / ±0.03 mA 0 to 1 V / ±1.5 mV 0 to 5 V / ±7.5 mV 0 to 10 V / ±15 mV		
Max. load	500 Ω at 24 VAC/DC		
Further outputs			
Ethernet	Optional: module can be fitted as intermediary layer		
Relays Optional: 4 relays (free allocation to measurement channels or as collect with operating menu/P2A software) up to 250 V AC/DC / 3 A (NO/NC)			
Other outputs	Mini DIN for Testo P2A parameterization software		
Power			
Voltage supply	2-wire: 24 VDC ±10 % 4-wire: 20 to 30 VAC/DC		
Current consumption	max. 300 mA		

General technical data

Design	

Design		
Material	Plastic	
Dimensions	122 x 162 x 77 mm (without probe)	
Weight	0.675 kg (without probe, without Ethernet module)	
Display		
Display	Optional: 2-line LCD with clear text line and relay status display	
Resolution	0.1 %RH / 0.01 °C/°F / 0.1 °C _{td} /°F _{td} / 1 g/m ³	
Operation		
Parameterization	Four operating buttons for display / P2A software	
Installation		
Cable screw fitting	Standard: PG screw fitting Optional: M16 or M20 M plug connection or optional: NPT 1/2 plug connection	
Probe connection	Digital plug connection	
Other features		
Protection class	IP65	
EMC	2004/108/EG	

Operating conditions

	Operating temperature (with integrated relay)	-40 to +60 °C	
Without display	Operating temperature	-40 to +70 °C / -40 to +158 °F	
	Storage temperature	-40 to +80 °C / -40 to +176 °F	
With	Operating temperature	0 to +50 °C / +32 to +122 °F	
display	Storage temperature	-40 to +80 °C / -40 to +176 °F	
	Measurement medium	Air, nitrogen	

Technical data probe series testo 660x

	testo 6601	testo 6602	testo 6603	testo 6604	testo 6605
Туре	Wall	Duct	Duct	Cable	Cable
Operating range	Room climate probe wall mounting	Climate probe duct mounting	Process climate probe duct mounting for higher process temperatures	Climate probe with cable	Stainless steel process probe with cable for higher process temperatures

Measurement parameters

Humidity

Humidity					
Meas. range***	0 to 100 %RH				
Measurement uncertainty (+25 °C)**	±(1.7 + 0.007 * mv) %RH (0 to 90 %RH) / ±(1.9 + 0.007 * mv) %RH (90 to 100 %RH) +0.02 %RH per Kelvin dependent on the process and electronics temperature (for a deviation of 25 °C / 77 °F)				
Selectable units		%RH; °Ctd/°Ftd			
Reproduceability	better than ±0.2 %RH				
Sensor	Testo capacitive humidity sensor, plug-in	Testo capacitive humidity sensor, plug-in	Testo capacitive humidity sensor, plug-in	Testo capacitive humidity sensor, plug-in	Testo capacitive humidity sensor; soldered
Response time (without protective filter)	t90 max. 10 sec.				·
Temperature					
Selectable units	°C/°F				
Sensor		+70 °C/ ⊦158 °F	-30 +120 °C/ -22 +248 °F	-20 +70°C/ -4 +158 °F	-30 +120 °C/ -22 +248 °F
Measurement uncertainty* (at +25 °C / +77 °F)	±0.15 °C / 0.27 °F (PT1000 Class A)			Pt1000 Class AA	

General technical data

Probe shaft	Plastic ABS			Stainless steel
Cable				
Plug	Plastic ABS			
Probe dimensions (diameter)	12 mm			
robe dimensions 70/200 mm robe shaft length)		280 mm 140/280 mm		200/500 mm
Cable length	_	specially for duct versions	1 / 2 m	1 / 2 / 5 m

Operating conditions

Pressure tightness	without	1 bar positive pressure (probe tip)	PN 10 (probe tip) PN 1 (probe tip)

* Other accuracies apply for wall probe length 70 mm combined with a current output (P07):

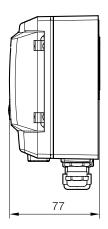
Operation: 2 channels at 12 mA, without display illumination, relay off, additional measurement error to above values at +25 °C (+77°F), humidity \pm 2.5 % RH

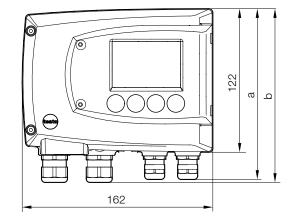
**The determination of measurement uncertainty takes place according to GUM (Guide to the Expression of Uncertainty in Measurement):

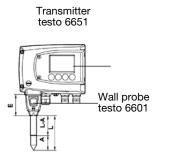
For the determination of measurement uncertainty, the accuracy of the measuring instrument (hysteresis, linearity, reproduceability), the uncertainty contribution of the test site as well as the uncertainty of the adjustment site (works calibration) are taken into account. For this purpose, the value of k=2 of the extension factor, which is usual in measurement technology is used as a basis, which corresponds to a trust level of 95%.

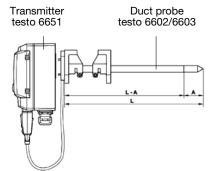
***For continuous applications in high humidity (>80 %RH at \leq 30 °C for >12 h, >60 %RH at >30 °C for >12h), please contact us via www.testo. com.

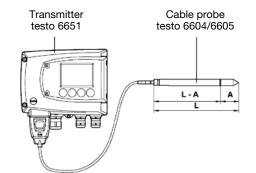
Technical drawings







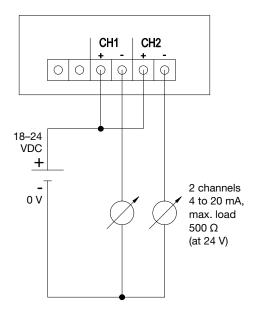




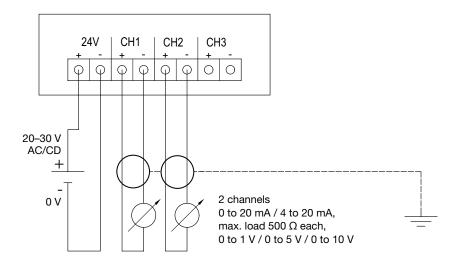
L = Probe length L-A = Probe length – length protective cal A = 35 mm

Connection plan

Connection plan 2-wire technology (4 to 20 mA)



Connection plan 4-wire technology (0 to 20 mA / 4 to 20 mA / 0 to 1 V / 0 to 5 V / 0 to 10 V)



Options / Ordering example

The following options can be specified for the testo 6651:

- Bxx Analog output / supply
- Cxx Display / menu language
- Dxx Cable entry
- Exx Ethernet
- Fxx Humidity / temperature unit channel 1
- Gxx Humidity / temperature unit channel 2
- Hxx Relay

Bxx Analog output/supply

- B01 4 to 20 mA (2-wire, 24 VDC), not possible with relay or Ethernet module
- B02 0 to 1 V (4-wire, 24 VAC/DC)
- B03 0 to 5 V (4-wire, 24 VAC/DC)
- B04 0 to 10 V (4-wire, 24 VAC/DC)
- B05 0 to 20 mA (4-wire, 24 VAC/DC)
- B06 0 to 20 mA (4-wire, 24 VAC/DC)

Cxx Display / menu language

- C00 without display / without operating menu
- C02 with display and operating menu / English
- C03 with display and operating menu / German
- C04 with display and operating menu / FrenchC05 with display and operating menu /
- Spanish C06 with display and operating menu / Italian
- C07 with display and operating menu / Japanese
- C08 with display and operating menu / Swedish
- C02-C08: Clear text language. Operating menu only available with display.
- * The standard scaling is supplied if "min" and "max" are not specified.

** Plug connection M12, 5-pin plug and socket available as accessories.

*** not with code "B01".

Relay parameterization in commissioning via oparating menu (display) or P2A software

Dxx Cable entry

- D01 Cable entry M16 (relay: M20)
- D02 Cable entry NPT 1/2"
- D03 Cable contact via M plug connection for signal and supply (for optionale relay: M20 cable entry)

Exx Ethernet

- E00 Without Ethernet module
- E01 With Ethernet module

Fxx Humidity/temperature unit Channel 1*

- F01 %RH / min / max
- F02 °C / min / max
- F03 °F / min / max
- F04 °C_{td} / min / max
- F05 $^{\circ}F_{td}$ / min / max
- F08 g/m³

Gxx Humidity/temperature unit Channel 2*

- G01 %RH / min / max
- G02 °C / min / max
- G03 °F / min / max
- G04 $^{\circ}C_{td}$ / min / max G05 $^{\circ}F_{td}$ / min / max
- doo i td / min / max

Hxx Relay

- H00 Without relay***
- H01 4 relay outputs, limit value monitoring***
- H02 4 relay outputs, limit values Channel 1 + collective alarm***

Ordering example

Order code for transmitter testo 6651 with the following options:

- 4 to 20 mA (2-wire)
- Cable entry M16/M20
- Factory configuration channel 1:
- %RH with scaling min 0 %, max 100 %
- Factory configuration channel 2:
- °C with scaling min -10 °C/-14 °F,
- max +70 °C/+158 °F*
- without relay

0555 6651 A01 B01 C03 D01 E00 F01 0 100 G02 -10 70 H00

test

Options / Ordering example

The following options can be specified for the probe testo 660x

- Lxx Probe version
- Mxx Protective cap
- Nxx Probe shaft length
- Pxx Probe length / length mm

Lxx Probe version

- L01 Probe 6601 (Wall version)
- L02 Probe 6602 (Duct version -20 to 70 °C)
- L03 Probe 6603 (Duct version -30 to 120 °C)
- L04 Probe 6604 (Duct version -20 to 70 °C)
- L05 Probe 6605 (Duct version -30 to 120 °C)

Mxx Protective cap

- M01 Stainless steel protective cap
- M02 Wire mesh protective filter
- M03 PTFE protective cap
- M04 Metal protective cap, open
- M05 ABS plastic protective cap, open

Nxx Probe length / length mm

- N00 Without cable (for probe 6601)
- N01 Probe length 1 m (for probe 6604/6605)
- N02 Probe length 2 m (for probe 6604/6605)
- N05 Probe length 5 m (for probe 6605 only)
- N10 Probe length 10 m (for probe 6604/6605) N23 Probe length 0.6 m, especially for duct versions (for probes 6602/6603)

Pxx Probe length / length mm

- P07 Probe length 70 mm (only for L01)
- P14 Probe length 140 mm (only for L04)
- P20 Probe length 200 mm (only for L01, L05)
- P28 Probe length 280 mm (only for L01, L05) P50 Probe length 500 mm (only L05)

Ordering example

Order code for testo 6602 with the following options:

- Duct probe
- (-20 to +70 °C/-4 to 158 °F sufficient)
- Sintered stainless steel probe
- Probe length 280 mm

0555 6600 L02 M01 N23 P28



www.testo.com